# Building resilience of urban populations with ecosystem-based solutions in Lao PDR

## TRAINING NEEDS ASSESSMENT REPORT

Champasak, Savannakhet, Bolikhamxay Provinces: June 27-29, 2022 Vientiane Capital: July 18, 2022

**NOVEMBER 2022** 



# **Table of contents**

Abbreviations and acronyms	3
Project overview and UN-Habitat component	4
Training Needs Assessment	4
1. Objectives	4
2. Methodology	5
3. Participants	5
Findings	6
Section 1: Climate Change awareness and planning	6
Section 2: Ecosystem-based Adaptation (EbA) solutions and Flood Management	7
Section 3. Access to EbA Manuals and ICFMS	9
Section 4. Planning and Financing capacity	10
Section 5. Monitoring and evaluation systems	12
Section 6. Urban Planning, land use and natural assets management	13
Section 7. Training Delivery and evaluation method	15
Analysis and key recommendations	16
Key recommendations by training sections/topics	17
ANNEXES	18
ANNEX 1. Participants lists	18
ANNEX 2. Questionnaire	24
ANNEX 3. Data collected	30
Section 1: Climate Change awareness and planning	30
Section 2: Ecosystem-based Adaptation (EbA) solutions and Flood Management	34
Section 3. Access to EbA Manuals and ICFMS	37
Section 4. Planning and Financing capacity	38
Section 5. Monitoring and evaluation systems	
Section 6. Urban Planning, land use and natural assets management	
Section 7. Training Delivery and evaluation method	45

## **Abbreviations and acronyms**

MONRE Ministry of Natural Resource and Environment

**CCA** Climate Change Adaptation

**DAFO** District Agriculture and Forestry Office

**DoNRE** District Office of Natural Resource and Environment

**EbA** Ecosystem-based Adaptation

**PAFO** Provincial Agriculture and Forestry Office

**PoNRE** Provincial Office of Natural Resource and Environment

**PPWT** Provincial Office of Public Works and Transport

**PPI** Provincial Office of Planning and Investment

**PUDMA** Provincial Office of Urban Development and Management Authority

**TNA** Training Needs Assessment

## **Project overview and UN-Habitat component**

The project "Building resilience of urban populations with ecosystem-based solutions in Lao PDR" was approved by the Green Climate Fund Board on November 2019 with a GCF grant of US\$ 10 million. The project will be implemented across five years covering four provincial capitals in Lao PDR including Vientiane Capital, Paksan, Savannakhet, and Pakse. The project is executed by the Ministry of Finance (MoF) and Ministry of Natural Resources and Environment (MONRE) with the oversight of the United Nations Environment Programme (UNEP).

The project interventions aim to shift the paradigm of urban flood management in Laos from a limited, hard infrastructure approach towards an integrated approach that enhances climate resilience. This will be achieved by mainstreaming integrated flood management strategies into planning frameworks and implementing urban ecosystem-based solutions (EbS) to decrease climate-induced flooding. The project is implemented in four cities that have been shown to be the most vulnerable to climate change through climate risk modelling and consultations with relevant planning institutions in Laos. Project interventions directly benefit 74,600 people and restore 1,500 ha of urban wetland and stream ecosystems.

UN-Habitat intervention focuses on building institutional capacities under Component 1. Technical and institutional capacity building to plan, design, implement and maintain integrated urban Ecosystems-based Adaptation (EbA) interventions for the reduction of climate change induced flooding.

This project phase aims at building and strengthening the capacity of relevant government departments, creating and sharing knowledge of urban EbS in Laos, and engaging with communities and the private sector (Output 1.1).

## **Training Needs Assessment**

## 1. Objectives

This Training Needs Assessment (TNA) was designed to ensure capacity building activities will close knowledge gaps and meet institutions expectations. It is a first step in the instructional design process of all capacity building activities. This exercise has several objectives:

- Identify the existing knowledge and skills of key stakeholders on climate change adaptation and ecosystems-based adaptation;
- Evaluate training needs by assessing basic knowledge related to climate change, climate change adaptation, nature-based and ecosystem-based adaptation, flood management, urban planning processes, land use and natural assets management, financing and monitoring;
- Set up the baseline for five capacity assessment criteria;
- Identify the most appropriate methodology and techniques to facilitate learning.

For this purpose, participants were asked on urbanisation, climate change awareness, ecosystem-based adaptation (Eba) solutions and flood management, land use and natural assets management.

#### 2. Methodology

The TNA is structured in 7 sections, each of them focusing on: Climate Change awareness and planning, Ecosystem-based Adaptation (EbA) solutions and Flood Management, Access to EbA Manuals and ICFMS, Planning and Financing capacity, Monitoring, Urban Planning, land use and natural assets management, Training and evaluation methods. It comprises quantitative and qualitative questions, with a mix of awareness related questions and capacity related questions.

In order to rapidly gather and analyse data, it was agreed to use the Kobo toolbox<sup>1</sup> to collect data.

The TNA was conducted in-person on the 27<sup>th</sup> to 29<sup>th</sup> of June 2022 in Champasak, Savannakhet and Bolikhamxay provinces. Consultations in Vientiane Capital took place on the 18<sup>th</sup> of July 2022.

#### 3. Participants

The questionnaire was circulated in person within the 4 targeted provinces (Champasak, Savannakhet, Bolikhamxay and Vientiane Capital). In total, **117 individuals responded to the questionnaire**, and women represented 38% of the participants.

Responders represented both decision-makers (26%) and technical staff (74%) from the following agencies:

- Ministry of Natural Resources and Environment (MONRE);
- Ministry of Planning and Investment (MPI);
- Ministry of Public Works and Transport (MPWT);
- Ministry of Agriculture and Forestry (MoAF);
- Provincial and district governments and other relevant agencies engaged in integrated climate-resilient flood management at the cities of Vientiane, Paksan, Savannakhet and Champasak; and
- Other relevant stakeholders

**Tab 1. Participants by province** 

Province	Male	Female	Decision-Maker	Technical staff	Total
Champasak	14	9	7	16	23
Savannakhet	23	14	6	31	37
Bolikhamxay	19	17	14	22	36
Vientiane Capital	17	4	3	18	21
Total	73	44	30	87	117
Total %	62%	38%	26%	74%	100%

<sup>&</sup>lt;sup>1</sup> https://www.kobotoolbox.org/

## **Findings**

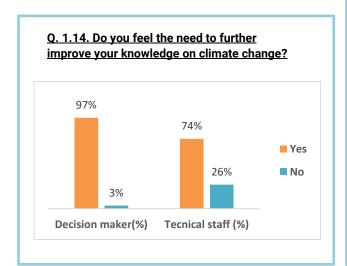
# **Section 1: Climate Change awareness and planning**

Most of the respondents, especially among technical staff, agreed that their institution is **partially aware** of the current and expected impacts of climate change-induced floods on cities.

Overall, respondents have less than one year of experience working in climate change.

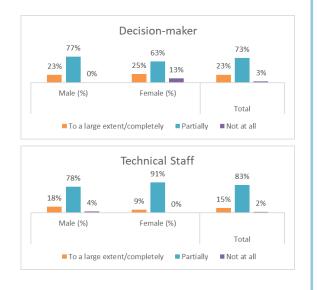
Even though the respondents declare that they understand basic concepts of climate change such as hazard, exposure, sensitivity, and vulnerability, 75% of the technical staff and almost all the respondents among the decision makers indicated the *need to further improve their knowledge on climate change*. Only one third had formal training on the topic; the remaining 67% declared that they learnt through media and other sources.

Globally, participants understand *climate change as a global phenomenon*. Only half of them have heard about the Intergovernmental Panel on Climate Change (IPCC) or are aware about climate change policies at national and subnational level.

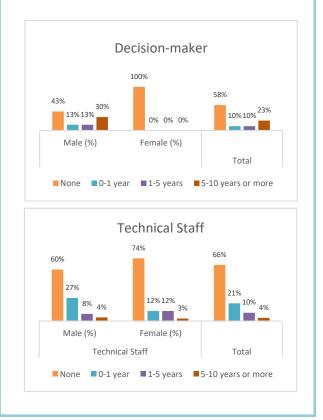


#### **Criterion 1:**

In your view, is your institution aware of the current and expected impacts of climate change-induced floods on cities?



# Q. 1.1: Do you have experience working in climate change?



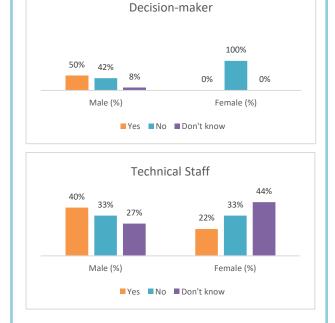
## Section 2: Ecosystem-based Adaptation (EbA) solutions and Flood Management.

Considering capacities to design, plan for and implement integrated flood management and urban EbA approaches, around 70% of the respondents indicated that their institutions have *partially* the capacity to develop such projects.

Overall, less than 50% of the participants did participate in previous training on EbA, and less than 50% of all participants are familiar with the EbA concept (48% for decision makers and 30% for technical staff).

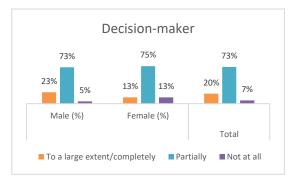
Majority of the respondents *do not think or have no opinion* regarding the fact that nature-based solutions could improve flood management in their cities. However, most of them expressed the need to improve their knowledge on EbA for urban development and disaster risk reduction.

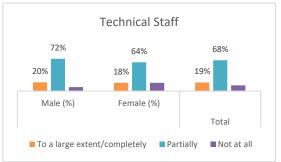
# Q. 2.5. Do you think nature-based solutions can improve flood management in your city/town?



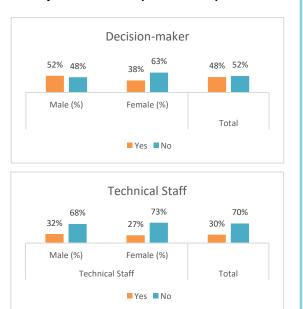
#### **Criterion 2:**

In your opinion, does your institution have the capacity to design, plan for and implement integrated flood management and urban EbA approaches at city, provincial, and national levels, including coordination among institutions?





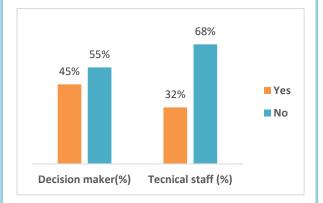
# Q. 2.2. Are you familiar the concept Ecosystem-based Adaptation concept?



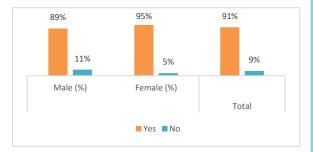
Considering disaster risk reduction, only half of the respondents among the decision makers and 70% of the technical staff *declared* not having experience in this domain. However, 91% of the participants indicated that they are conscious of the potential risk of flooding in their city/town.

Finally, as far as methodology is concerned, almost 80% of the respondents have never been involved in risks and vulnerabilities assessments activities, with higher percentage among technical staff.

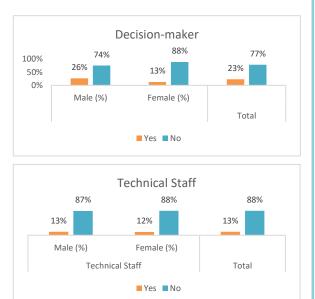
# Q. 2.7. Do you have any experience in Disaster Risk Reduction?



# Q. 2.9. In you view, do you think floods induced by climate change are likely to affect your city/town?



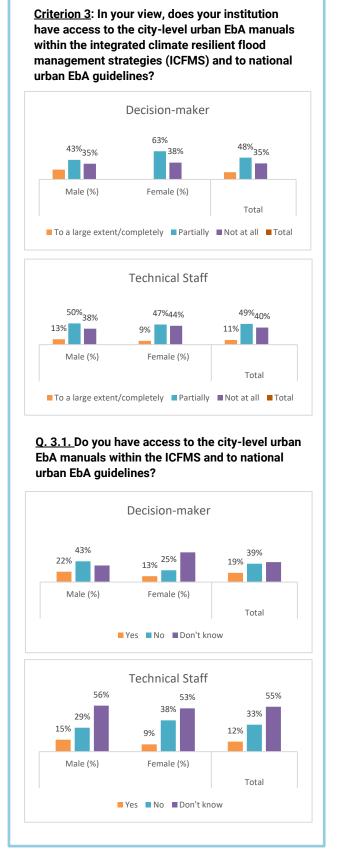
# <u>Q. 2.10.</u> Have you ever been engaged in risks and vulnerability assessments activities?



# Section 3. Access to EbA Manuals and ICFMS

When asking about access to city-level urban EbA manuals, national urban EbA guidelines and ICFMS, around 90% of the respondents indicated that their institution had partial to no access to this documentation.

The same result was found regarding individual access to these documents.

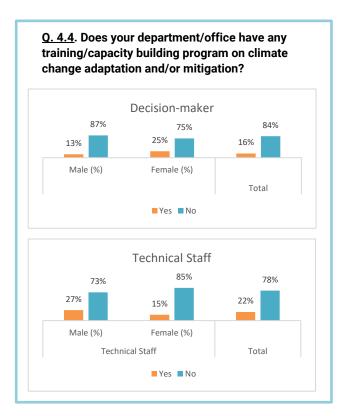


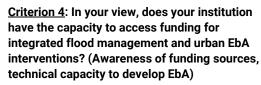
# Section 4. Planning and Financing capacity

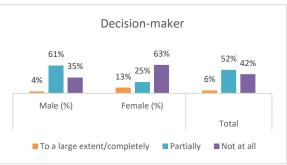
Considering Criterion 4, less than 10% of the respondents indicated that their institution have the capacity to access funding for integrated flood management and urban Eba interventions.

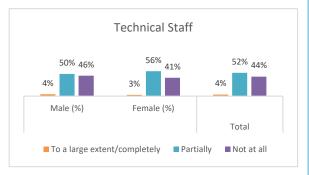
As far as financing capacity is concerned, more than 70% of the respondents indicated that their department/office do not allocate specific funds for climate change-related activities.

Regarding planning, overall, 50% of the respondents informed that they department/office has a role/mandate related to climate change. More than 70% of both decision makers and technical staff have also indicated that they are familiar with their department/office programs, projects and activities on climate change adaptation and mitigation.

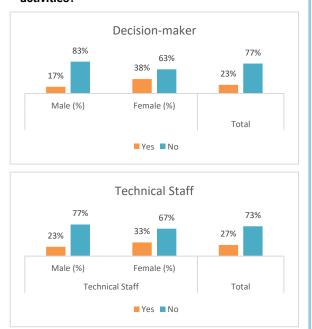








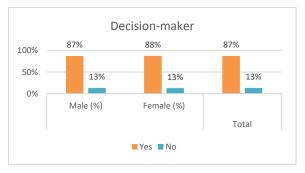
# Q. 4.3. Does your department/office allocate specific funds for climate change-related activities?

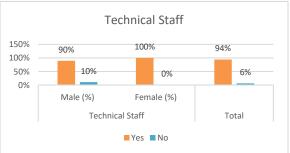


However, more than 90% of the respondents indicated that *their department/office should improve capability of climate change related activities*.

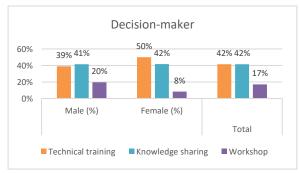
In this regard, decision makers expressed the need to *further develop capacities through technical training and knowledge sharing*, while most of the technical staff informed that they would recommend *developing more technical training*.

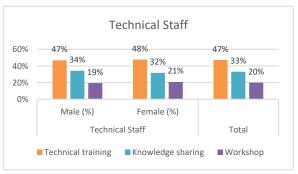
# Q. 4.6. In your opinion, does your department/office needs to improve capability of climate change-related activities?





# Q. 4.7. In your opinion, what actions are most needed to improve capability of climate change-related activities your department/office?

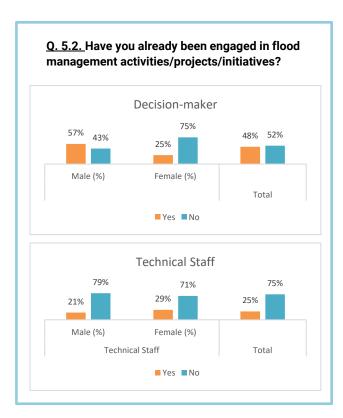




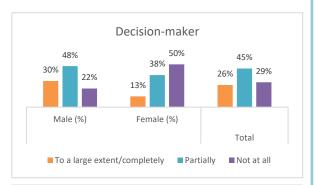
# Section 5. Monitoring and evaluation systems

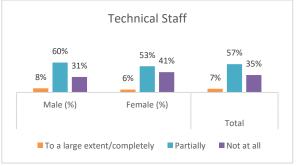
Regarding the institutional capacity on monitoring and reviewing integrated climate resilient flood management strategies (ICFMS), most of the respondents declared that their institutions have partially or not at all systems in place or capacities. The same applies for institutional systems to learn from urban EbA interventions that have been implemented through previous initiatives/projects.

In parallel, around 70% of the respondents indicated that they are not familiar with the integrated climate resilient flood management strategies (ICFMS) (68% of the decision-makers and 72% of the technical staff), and 50% of the decision makers and 75% of the technical staff declared not having been engaged in flood management activities, projects, or initiatives.

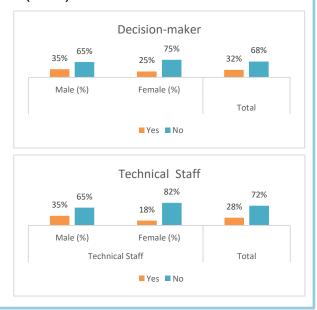


Criterion 5: In your opinion, is there evidence of adequate institutional capacities for the continuous monitoring and reviewing of integrated climate resilient flood management strategies (ICFMS) and learning from urban EbA interventions that have been implemented through previous initiatives/projects and the ICFMS?





# Q. 5.1. Are you familiar with the integrated climate resilient flood management strategies (ICFMS)?

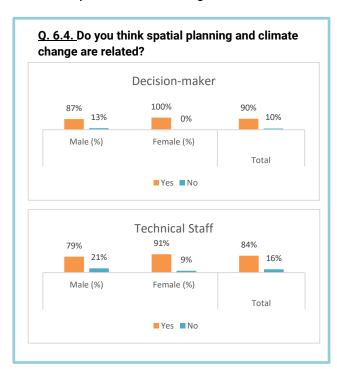


# Section 6. Urban Planning, land use and natural assets management

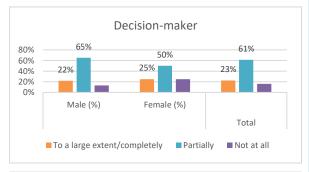
For Criterion 6, around 30% of the respondents think their institution has the capacity to actively engage in urban planning/development activities to a large extent, while more than 50% partially.

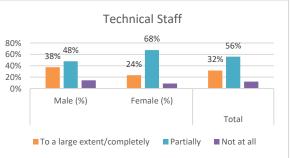
Considering experience working in urban development, the majority of the respondents has **no experience** (61% of decision makers, 74% of technical staff), with higher percentage for women respondents. Most of the respondents have also **no experience in urban and spatial planning**. However, respondents indicated that **they have knowledge/information about urbanization trends in their country**.

While asking about links between spatial planning and climate change, the majority informed that they think both thematic are connected. They also do you think encouraging multi-sectoral approaches at the local level is relevant to improve sustainable development and adapt to climate change.

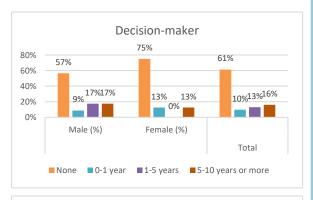


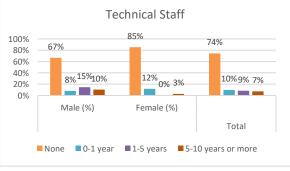
# <u>Criterion 6</u>: In your opinion, does your institution have the capacity to actively engaged in urban planning/development activities, integrating environmental and social issues?





# Q. 6.1. Do you have experience working in urban development?



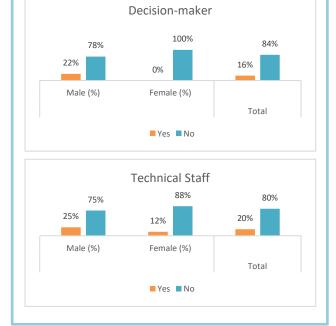


Overall, 80% of the respondents have never been engaged in activities focusing in land-use.

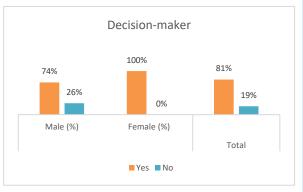
Additionally, more than 90% of the respondents consider wetlands and urban streams valuable for the sustainable development of human settlements, and that there is a need to further protect natural streams and rivers in their province, district, or city.

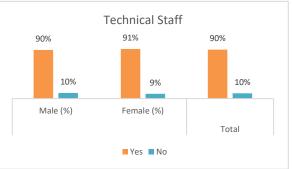
However, more than 80% do not have knowledge or information about waterway buffer zones regulations.

# **Q.6.12**. Do you have knowledge/information about waterway buffer zones regulations?

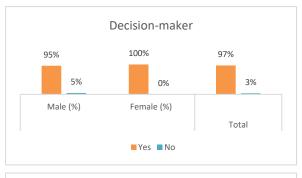


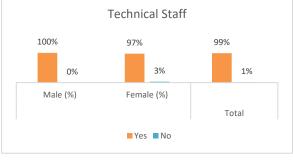
# Q.6.10. In your view, are wetlands and urban streams valuable for the sustainable development of human settlements?





# Q.6.11. In your opinion, is there a need to further protect natural streams and rivers in your province/district/city?



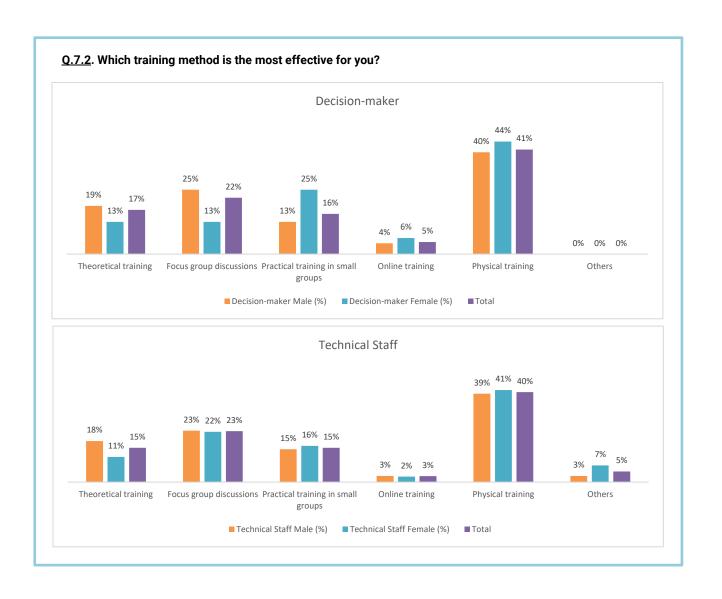


#### **Section 7. Training Delivery and evaluation method**

The preferred training delivery method is **physical/in-person training**. Other training means such as **focus groups discussions and practical training in small groups** were also expressed.

Participants also expressed their interest in the presentation of *case studies* as it will contribute to illustrate technical aspects and provide a better understanding of the topics.

Considering the **evaluation of the impacts of the training**, respondents indicated that they would like to be evaluated at *mid-term*, *and at the end of the training*.



## **Analysis and key recommendations**

Overall, results indicate that the *level of awareness and knowledge of climate change and adaptation is still generally low* among the Lao government staff at the provincial and district levels who participated in the survey. Only a few have attended training, workshops, and seminars on these topics, and they have not had further opportunities to use and build upon their new knowledge. Most of the respondents wish to *deepen their knowledge and technical skills through more capacity building activities*. Considering climate change and EbA concepts, as well as urban development aspects, there is a *need to provide extensive information based on scientific and experience from the field*, as most of the respondents indicated that their overall knowledge about these topics come from media.

Furthermore, to some extent, decision-maker participants are more aware of climate change and EbA concepts than technical staff. By anticipation, it was decided that **decision making training will also include technical staff to ensure all participants have the basis on these emerging topics.** At the same time, decision makers have expressed the need to better understand technical aspects of EbA. In this respect, it should be relevant to **invite decision makers to also take part of the technical part of the training.** Special attention should also be given to women participants, as their responses demonstrated the need to better understand technical issues.

Focusing on flood management, a large majority of the respondent informed that their institutions capacity to design and implement flood management and Eba solutions is partial, and almost all of them require further knowledge on Ecosystem based solutions, land-use, buffer zones regulations, and methods such as risks and vulnerabilities assessments to plan and design initiatives.

Financing is also a key item to address, and monitoring and evaluation systems should also be covered by the training as most of the participants indicated the absence of such mechanisms.

Around 70% of the respondents informed that they are not familiar with the integrated climate resilient flood management strategies (ICFMS), and do not have a full access to national guidelines or related documents. In this respect, the project team should **ensure all documents** are available to national, provincial and district levels, and translated into Lao.

As the respondents are aware and recognize the importance of including spatial planning and multisectoral approaches in climate change-related activities, they also indicated that they do not have the experience nor the knowledge to apply it. It is therefore recommended to **build the case for better linkages between spatial planning, climate change action and investment planning.** 

Finally, the preferred method to deliver capacity building activities is *in-person training, with focus groups discussions and the use of case studies*. Respondents also indicated that they would like to be evaluate at mid-term and at the end of the training to ensure their capacities have been extended. The training team will therefore consider these recommendations in the development of the activities.

#### Key recommendations by training sections/topics

#### Climate change awareness and planning:

- Strengthening current and expected impacts of climate change induced floods in cities.
- Capturing basic knowledge on climate change, and related concepts.

#### **EbA** concept and flood management:

- Extensively build capacities on EbA as there is a general lack of knowledge, especially for technical staff.
- Building the case for Eba to improve flood management at the city level.
- Demonstrating the linkages between EbA, urban planning and disaster risk reduction.

#### Access to EbA Manuals and ICFMS:

- Ensuring all documentation are available.
- Ensuring materials developed are both translated into Lao and available.

#### Planning and Financing capacity

- Informing on financing opportunities and economic and social co-benefits of EbA solutions.
- Emphasizing the need for investment planning and climate change action, especially with regards to adaptation.
- Opening the technical training component to both decision makers and technical staff, as
  decision makers have expressed the need for technical training on topics covered.

#### Monitoring and evaluation systems

- Building the case for the development of monitoring and evaluation systems
- Demonstrating the importance of monitoring for flood management and EbA interventions through case studies.

#### Urban planning, land use and natural assets management

- Including an extensive section on urban development and planning, as well as spatial planning (defining, explaining processes).
- Building the case to demonstrate how spatial planning and climate change are related.
- Informing on land use importance, and waterway buffer zones information/regulations.

#### Training delivery and evaluation method

- Developing the activities to be delivered in-person with the use of case studies and groups discussions.
- Preparing and evaluating the impacts of the capacity building activities during the training, and at the end.

# **ANNEXES**

# **ANNEX 1. Participants lists**

## **Champasak province**

	Name	Organization	Position	<b>Contact Number</b>
1	Mr. Bounchiem Nilavone	PoNRE	Deputy Director of Department	020 52375676
2	Mr Kindalong	Provincial Industry and Commerce	Technical Officer	020 97665777
3	Ms. Davone Siengsavath	Provincial Industry and Commerce	Technical Officer	020 56246073
4	Mr Sithideth phannavong	PoNRE	Technical Officer	020 22741444
5	Ms. Ammala Nilaxay	PoNRE	Technical Officer	020 51988989
6	Ms Sounthala Sanalangsy	PoNRE	Technical Officer	020 99723732
7	Mr. Phetdavan Souvannaphasy	PoNRE	Technical Officer	020 5569844
8	Mr Soudalay Thamavongsa	PoNRE	Technical Officer	020 22737411
9	Mr Phoutvilay Maithichit	DoNRE	Deputy Director of Division	020 56886111
10	Mr. Khamtoun Bounmee	DoNRE	Technical Officer	020 22278498
11	Mr Chaisavanh Chanvanvankham	PLYU	Deputy Director of Division	020 96608171
12	Ms. Somai Phommajone	PPWT	Technical Officer	020 55564568
13	Mr. Vathadeth Kinphounsaou	DPWT	Deputy of Division	020 22339993
14	Ms. Davone Siengmany	Provincial Industry and Commerce	Technical Officer	020 56246073
15	Ms. Sisomphou Kongsayaphoum	Provincial Agriculture and Forestry	Technical Officer	020 98991202
16	Mr. Sinnakhone Amphayvong	City Management Office	Technical Officer	020 22227256
17	Ms. Sisomphone Theppalak	City Management Office	Deputy of Division	020 98861902
18	Mr. Anongcha Philavong	City Management Office	Technical Officer	020 91711659
19	Ms. Vilavan Keokhounmueng	PoNRE	Technical Officer	020 99825468
20	Ms. Champhai Khambousy	PoNRE	Director	020 22275873
21	Mr. Bounnath Soomphinamphady	City Management Office	Deputy of Division	020 55654636
22	Ms. Vankham Siensavang	PLWU	Deputy	020 93989989
23	Ms Vilay Huengsy	Parkse City University LWU	Director	022 23655353
24	Mr. Champa Sayachack	Parkse city office	Deputy	020 58207788
25	Ms. Inthanom Heungsak	PLWU	Director	020 55973302
26	Ms. Vany Siengkhapkeo	Parkse city Cultivation and animal husbandry	Technical Officer	020 22264599
27	Mr. Phetdavan Souvannaphasy	PoNRE	Technical Officer	020 55069844
28	Mr. Anousone Sinimmoungkhoun	Parkse DoNRE	Deputy	020 98088810

29	Ms. Souphakhone Sisanaboun	Provincial Agriculture and Forest	Technical Officer	020 55410102
30	Mr. Somvang Chanthackvong	Provincial Agriculture and Forest	Technical Officer	020 94222124
31	Mr. Santhi Khounphasert	DoNRE Parkse	Deputy Officer	020 28060111
32	Mr. Khamkone Soulivong	PPWT	Deputy Officer	020 55835270
33	Mr. Dr. Xayasith Vilaphat	PoNRE	Deputy Director	020 98989889
34	Mr. Soukdavone Sienthavisouk	Ponre	Technical Officer	020 95381588
35	Mr. Bounphone Pouyvilay	Ponre	Deputy Director	020 92659789
36	Ms. Souknida Sotuki	Urban Ebs project/Dcc	GMO	020 57684466
37	Ms. Bousavan Auckhamakkhet	Urban Ebs project/ MoNRE Dcc	Assistant	020 23495558
38	Mr. Sakunsith Sengkhamyong	GCF Readiness Project/ MoNRE DCC	Project Manager	020 56862922
39	Mr. Vanavong Manyvong	MoNRE/DCC	Technical Officer	020 22245532
40	Mr. Phengphone Khamseansouk	UN-HABITAT	National Project coordinator	020 22226009

#### **Savannakhet Province**

	Name	Organization	Position	Contact Number
1	Mr. Chanpheng Dalavong	PoNRE	Deputy Director of Department	020 55229888
2	Mr Inpasith Sihalad	PoNRE	Technical Officer	020 55959329
3	Mr. Chonvilay Seannamoueng	Provincial Agriculture and Forestry	Technical Officer	020 55866341
4	Ms. Nanthida sylavong	DoNRE Kaisone City	Technical Officer	020 98555090
5	Ms. Chanlounny Keolangsy	PoNRE	Technical Officer	020 97224714
6	Ms Sieng Syvisak	Cultivation and animal husbandry	Technical Officer	020 22313126
7	Mr. Khampha Fueyphilayong	Agriculture and Forestry Kaisone City	Head of Division	020 5569844
8	Ms. Choulaphone Konthavong	Agriculture	Technical Officer	020 98666224
9	Ms. Souvannaly thavonvong	PoNRE	Deputy Director of Division	020 52277117
10	Ms. Hathaphone Liepvisayyavong	DLWU Kaisone City	Technical Officer	020 99732929
11	Ms. Pankham Souvannalee	PoNRE	Deputy Director of Division	020 22666556
12	Mr. Bounna Inthachak	PPWT	Technical Officer	020 56209655
13	Mr. Chanthamone Lasavong	PoNRE	Technical Officer	020 56945353
14	Mr. Siengphachan Kongsykhai	DPWT Kaison	Technical Officer	020 7865666
15	Ms. Xaysavath Sithichak	Province Agriculture and Forestry	Technical Officer	020 99113111
16	Mr. Atsana Phongvilay	PPWT	Technical Officer	020 99727775

17	Ms. Phengsavath Luangsavath	PoNRE	Technical Officer	020 98184132
18	Mr. Xayphanya Luangnikhone	City Management Office	Technical Officer	020 98323506
19	Mr. Bounloy Siphonesay	Khammaban	Technical Officer	020 77200700
20	Ms. Sisavath Chimmala	PLWU	Technical Officer	020 937337009
21	Mr. Sibounhou Bouapha	City Management Office	Deputy of Division	020 58397578
22	Ms. Daosathid Phiengphetlavane	PLWU	Deputy	020 54065925
23	Ms. Ilatda Phengphetlavan	PLWU	Technical Officer	022 98357551
24	Mr. Oudom Naosavath	DoNRE Kaison City	Deputy	020 28950306
25	Mr. Keonuphet Phommachan	Province Cultivation and animal husbandry	Technical Officer	020 99309800
26	Mr. Khongsaboun Latsavong	PoNRE	Technical Officer	020 59442355
27	Ms. Phoutdavone Chumphanphakdy	DoNRE Kaisone City	Technical Officer	020 55882128
28	Ms. Inphan Netthavongsa	PPWT	Technical Officer	020 55641662
29	Mr. Banthavan Sayamongkhoun	City Management Office	Technical Officer	020 54963895
30	Mr. Phobphadid Navientane	DoNRE Kaisone City	Technical Officer	020 77597349
31	Ms. Southada Phanthalath	Province Planing and investment Office	Deputy Officer	020 99790496
32	Mr. Khamsone Souvannalath	Khammaban	Officer	020 54581511
33	Mr. Souvan Voravongsa	DoNRE Kaisone City	Technical Officer	020 55957406
34	Mr. Mesaysak Khembouthavong	City Cultivation and animal husbandry	Technical Officer	020 55821697
35	Mr. Phounguensouvannavongsa	City Management Office	Deputy Director	020 95234544
36	Mr. Sengchan Keobounchieng	PPWT	Technical Officer	020 99844355
37	Ms. Phouthidavan Chanthavong	PPWT	Technical Officer	020 22780456
38	Ms. Souknida Sothuki	Urban Ebs project/Dcc	GMO	020 57684466
39	Mr. Lada Hasanong	PoNRE	Technical Officer	020 28762435
40	Mr. Bounma Sisombut	ITece	Technical Officer	020 99950100
41	Mr. Vongdavan Insysiengmai	PoNRE	Technical Officer	020 77745111
42	Mr. Anukhone Phothilath	PoNRE	Technical Officer	020 91961983
43	Ms. Sithaphone Mounlaphasith	PoNRE	Technical Officer	020 54411115
45	Mr. Keoudone Phetdavong	PoNRE	Technical Officer	020 28595696
46	Mr. Sakhounsith Sengkhamyong	GCF Readiness Project/ MoNRE DCC	GMO	020
47	Ms. Bousavan Auckhamakkhet	Urban Ebs project/ MoNRE Dcc	Assistant	020
48	Mr. Sakunsith Sengkhamyong	GCF Readiness Project/ MoNRE DCC	Project Manager	020 56862922
49	Mr. Vanavong Manyvong	MoNRE/DCC	Technical Officer	020 22245532
50	Mr. Phengphone Khamseansouk	UN-HABITAT	National Project coordinator	020 22226009

## **Bolikhamxay Province**

	Name	Organization	Position	Contact Number
1	Mr. Somsanguan Souvannalath	PoNRE	Director of Department	020 22337003
2	Ms. Malaphean Nedsavath	Provincial Agriculture and Forestry	Technical Officer	020 23403274
3	Mr. Somvang Keovongvichit	Provincial Agriculture and Forestry	Technical Officer	020 55540191
4	Mr. Thonglith Phongsynoun	PPWT	Technical Officer	020 22822288
5	Ms. Viengkham Yotbounhueng	PoNRE	Technical Officer	020 59080213
6	Ms. Bounma Phommany	PoNRE	Technical Officer	020 22821313
7	Ms. Nanthanith Siphompakdee	PoNRE	Head of Division	020 22112323
8	Ms. Khounkham phommalin	PoNRE	Technical Officer	020 55442585
9	Mr. Vilasak Duangsone	Provincial Agriculture and Forestry	Deputy Director of Division	030 9022221
10	Ms. Vongchan Sissomboun	Provincial Trade Union	Deputy Director of Division	020 23410009
11	Ms. Vongchan Sysoboun	Provincial Trade Union	Technical Officer	020 22331788
12	Mr. Bounida Chanthalangsy	PPWT	Technical Officer	020 54156559
13	Ms. Phouvern Sihalath	Provincial Trade Union	Technical Officer	020 22110199
14	Ms. Dokphout Chakvongsa	UDAA	Technical Officer	020 28878499
15	Ms. Bousieng Thepkhamhieng	Provincial Office	Head Officer	020 96888855
16	MS. Khambai Borliphan	PPWT	Technical Officer	020 95936911
17	Mr. Vanmany Keomanivone	Provincial Agriculture and Forestry	Technical Officer	020 99509156
18	Ms. Duangta Lamboumanyvong	PoNRE	Technical Officer	020 99144077
19	Mr. Sounphet Thasanon	PPWT	Technical Officer	020 55990049
20	Ms. Manivan Phapfong	PLWU	Technical Officer	020 22100635
21	Mr. Bounlome Phiengtoma	Provincial Agriculture and Forestry	Deputy of Division	020 97290403
22	Ms. Viengkeo Xayphakdee	PoNRE	Deputy	020 54987771
23	Ms. Phaivane Mithivong	PoNRE	Technical Officer	022 22103998
24	Mr. Bounpheng Mahavong	PoNRE	Deputy	020 2282751
25	Mr. Visouth Phanthalasy	PoNRE	Technical Officer	020 22117744
26	Mr.Chithasone Soulixay	UDAA	Technical Officer	020 22334688
27	Ms. Souksavan Syhalath	Provincial Agriculture and Forestry	Technical Officer	020 59418567
28	Ms. Khamfun Khammoune	Provincial Agriculture and Forestry	Technical Officer	020 97414333
29	Ms. Sykhone Phommachan	Provincial Agriculture and Forestry	Technical Officer	020 55652430
30	Mr. Siengthong Souvsnnslath	DoNRE	Technical Officer	020 22166672
31	Ms. Khamphoun Phanyanouvong	Parksan District Office	Deputy Officer	020 22337888
32	Mr. Bouthong Chanthavong	DPWT	Officer	020 22332282
33	Mr. Bounchan Anulak	Parksan District Agriculture and Forestry	Technical Officer	020 22403929
34	Ms. Alitha Phongodom	DoNRE	Technical Officer	020 29999371

35	Mr. Thongleun Bounhome	UDAA	Deputy Director	020 98876666
36	Mr. Yoth Borlivan	UDAA	Technical Officer	020 99992300
37	Ms. Boudasy Chanthavong	DoNRE	Technical Officer	020 95656161
38	Ms. Yenphapha Vilavong	DoNRE	Head of Officer	020 23335320
39	Dr. Somnuek Keomany	UDAA	Technical Officer	020 22338779
40	Mr. Kheovongdeun Phanthanusy.	PoNRE	Technical Officer	020 22337548
41	Ms. Buasavan Aukhamakhet	PoNRE	Technical Officer	020 23495558
42	Mr. Southi Philaxay	DoNRE	Technical Officer	020 59635695
43	Ms. Vonvilay Sombutmounvong	PoNRE	Technical Officer	020 99992122
44	Mr. Channavong Manyvong	Parksan District Agriculture and Forestry	Technical Officer	020 22245532
45	Ms. Nidaphone Xayyaphong	Provincial Planning and Investments	Technical Officer	020 55262555
46	Mr.Khamphasert Keomany	PoNRE	Technical Officer	020 22339666
47	Ms. Souknida Sotuki	Urban Ebs project/Dcc	GMO	020 57684466
48	Mr. Sakunsith Sengkhamyong	GCF Readiness Project/ MoNRE DCC	Project Manager	020 56862922
49	Mr. Vanavong Manyvong	MoNRE/DCC	Technical Officer	020 22245532
50	Mr. Phengphone Khamseansouk	UN-HABITAT	National Project coordinator	020 22226009

## **Vientiane Capital**

	Name	Organization	Position	Contact Number
1	Mr.Soulisak Phanthavong	PoNRE	Director	020 56516639
2	Ms. Toun Sommany	PoNRE	Technical Officer	020 23456997
3	Mr. Sonephet Vongpadith	UDAA	Technical Officer	020 55102088
4	Mr. Veephan Manyvong	PPWT	Technical Officer	020 22224554
5	Ms. Somphong Sonebaikham	LWU VT	Technical Officer	020 56635699
6	Ms. Daovone Sythavong	PoNRE	Technical Officer	020 2200759
7	Ms. Mina Hupdoungmala	PoNRE	Technical Officer	020 56560303
8	Ms. Kosy Symany	PoNRE	Technical Officer	020 55909695
9	Mr.Bandith Lathanavong	DoNRE Saythany	Deputy Director of Division	02022203688
10	Ms. Phanai Inthavong	LWU VT	Deputy Director of Division	020 55993661
11	Ms. Khanthaly Syvongsay	VT Agriculture and Forestry	Technical Officer	020 599220285
12	Mr. Onkeo Phiengvongsa	VT Agriculture and Forestry	Technical Officer	020 94488179
13	Ms. Simmaly Thipasay	DoNRE Saythany	Technical Officer	020 55288323
14	Ms. Sommai Soulivong	UDAA	Technical Officer	020 55707247

#### TRAINING NEEDS ASSESSMENT REPORT

15	Mr. Khanysone Sombounkhan	VT Agriculture and Forestry	Head Officer	020 55403080
16	Ms. Phomme Phimmasone	VT Agriculture and Forestry	Technical Officer	020 98988336
17	Mr. Chanthaphone Phouthisan	VT PWT	Technical Officer	020 22092080
18	Ms. Phet Thiphavong	VT Agriculture and Forestry	Technical Officer	020 55999773
19	Ms. Maipa Phalao	DoNRE Saythany	Technical Officer	020 28782020
20	Ms. Vithounchai Phouthisalath	Saythany District Office	Technical Officer	020 59665096
21	Mr. Bounleu Southammmavong	VT Agriculture and Forestry	Deputy of Division	020 55933633
22	Mr. Thosent Phetvongsa	VT PWT	Technical Officer	020 54142757
23	Ms. Buasavan Auckhamakkhet	Assistant of project coordination	Technical Officer	022 23495558
24	Mr. Vilakhone Xienmanyvong	VT Lao Trade Unoin	Technical Officer	020 55701182
25	Mr. Lithiphong Manosome	VT Lao Trade Unoin	Technical Officer	020 99323222
26	Mr. Thinakhone Phimmavong	VT PWT	Technical Officer	020 22829099
27	Mr. Sommathi Seanchonghuk.	PoNRE	Technical Officer	020
28	Ms.Souknida Sotuki	Urban Ebs project/Dcc	GMO	020 57684466
29	Mr. Sakunsith Sengkhamyong	GCF Readiness Project/ MoNRE DCC	Project Manager	020 56862922
30	Mr. Vanavong Manyvong	MoNRE/DCC	Technical Officer	020 22245532
31	Mr. Phengphone Khamseansouk	UN-HABITAT	National Project coordinator	020 22226009

## **ANNEX 2. Questionnaire**

## **SECTION 1. Climate Change awareness and planning**

<u>Criterion 1:</u> In	your view, i	is your	institution	aware of	the	current	and	expected	impacts	of	climate
change-induce	d floods on	cities?									
0	Not at all										

	0	Total an
	0	Partially
	0	To a large extent/completely
1.1. Do	you ha	ve experience working in climate change?
	0	None
	0	0-1 year
	0	1-5 years
	0	5-10 years or more
1.2. Ca	n you ra	ate your awareness on climate change?
	0	
		e climate change as a stand-alone issue (only at the local level/only affecting one sector) bal issue encompassing all scales (local, national, regional, global) and sectors?  Single issue Global issue
1.4. ln	your vie	ws, what are the causes of climate change?  Short answer
1.5. Ca	n you c	ite 3 consequences of climate change in Lao PDR ?  Short answer
1.6. Do	vou kn	ow if climate change is likely to affect your city/town?
	-	Yes
		<ul> <li>Please explain.</li> </ul>
	0	No
		ou learn about these climate change impacts? (training, media, word of mouth) [Choose one, if relevant]
1110	o cilaii	Media
		Training
	0	Others
1.8. Are	e vou fa	miliar with the concept of vulnerability?
	0	Yes
	0	No
1.9. Are	e you fa	miliar with the concept of exposure?
	0	Yes
	0	No
1.10.	Δre vo	ou familiar with the concept of sensitivity?
	Ale ye	Yes
	0	No No
1.11.	Are yo	ou familiar with the concept of hazards?
	0	Yes
	0	No

1.12.	Have you heard of the Intergovernmental Panel on Climate Change (IPCC)? $\circ$ $Yes$ $\circ$ $No$
1.13. lev	Can you rate your awareness on climate policies in Lao PDR at the national and sub-national el?  • Scale 0 to 10
1.14.	Do you feel the need to further improve your knowledge on climate change?  • Yes [If yes, please write down your areas of interest]  • No
<u>Criterio</u> integra	ION 2. Ecosystem-based Adaptation (EbA) solutions and Flood Management on 2: In your opinion, does your institution have the capacity to design, plan for and implement ited flood management and urban EbA approaches at city, provincial, and national levels, ing coordination among institutions?    Not at all Partially To a large extent/completely
"Bu	I you attend trainings on Ecosystem-based Adaptation solutions through the ongoing project uilding climate resilience of urban systems through Ecosystem-based Adaptation in the Asiacific region"?  • Yes • No
2.2. Are	<ul> <li>e you familiar the concept Ecosystem-based Adaptation concept?</li> <li>Yes [If yes, please list a few points on what you understand by EbA]</li> <li>No [If no, go directly to question 2.6]</li> <li>Not sure</li> </ul>
2.3. Do	you think nature-based solutions are relevant for the Lao context?
	ture-based solutions are often considered as offering diverse co-benefits, can you cite 2 conefits these initiatives can bring to cities or human settlements?  • Yes  • Please explain:  • No  • No sure
2.5. Do	you think nature-based solutions can improve flood management in your city/town?  • Yes  • If yes, please elaborate:

2.6. Do you feel the need to further improve your knowledge on Ecosystem-based solutions for urban development and disaster risks reduction?

```
• Yes [If yes, please write down your areas of interest]
```

• If not, please elaborate:

o No

2.7. Do you have any experience in Disaster Risk Redi
---

o Yes

If yes, in which area (you can choose more than one, if relevant]? (Disaster response, disaster preparedness, post-disaster reconstruction, floods management, other)

o No

2.8. In your opinion, which type of floods occurs in Lao PDR?

- Flash flood
- o Seasonal flood
- o River flood
- o Coastal flood
- o Pluvial flood
- o Urban flood

2.9. In you view, do you think floods induced by climate change are likely to affect your city/town?

- o Yes
- Please explain.
- o No
- Please explain.

2.10. Have you ever been engaged in risks and vulnerability assessments activities?

Yes

If yes, please elaborate :

o No

#### **SECTION 3. Access to EbA Manuals and ICFMS**

<u>Criterion 3:</u> In your view, does your institution have access to the city-level urban EbA manuals within the integrated climate resilient flood management strategies (ICFMS) and to national urban EbA guidelines?

- o Not at all
- o Partially
- o To a large extent/completely

3.1. Do you have access to the city-level urban EbA manuals within the ICFMS and to national urban EbA guidelines?

- o Yes
- o No
- o Not sure

#### **SECTION 4. Planning and Financing capacity**

<u>Criterion 4:</u> In your view, does your institution have the capacity to access funding for integrated flood management and urban EbA interventions? (Awareness of funding sources, technical capacity to develop EbA)

- o Not at all
- o Partially
- o To a large extent/completely

4.1. If any, what is the role/mandate of your department/office related to climate change planning?

- None
- o Short answer

4.2. If yes to question 4.1., are you familiar with your department/office approved programs, projects and activities on climate change adaptation and/or mitigation?

- o Yes o No 0 Not sure 4.3. Does your department/office allocate specific funds for climate change-related activities? o Yes o No
- 4.4. Does your department/office have any training/capacity building program on climate change adaptation and/or mitigation?
  - Yes ([If yes, what training/capacity building programmes]
- 4.5. What are the challenges and/or problems that you and your department/office encounter in the performance of climate change-related activities?
  - Short answer
- 4.6. In your opinion, does your department/office needs to improve capability of climate change-related activities?
  - 0 Yes
  - 0 No
- 4.7. In your opinion, what actions are most needed to improve capability of climate change-related activities your department/office?
  - o Technical training
  - o Knowledge sharing
  - Workshop

#### **SECTION 5. Monitoring**

Criterion 5: In your opinion, is there evidence of adequate institutional capacities for the continuous monitoring and reviewing of integrated climate resilient flood management strategies (ICFMS) and learning from urban EbA interventions that have been implemented through previous initiatives/projects and the ICFMS?

- o Not at all
- o Partially
- o To a large extent/completely
- 5.1. Are you familiar with the integrated climate resilient flood management strategies (ICFMS)?
  - o Yes
  - o No
  - o Not sure
- 5.2. Have you already been engaged in flood management activities/projects/initiatives?
  - 0 Yes
    - If yes, please elaborate:
  - No
- 5.3. Is there a monitoring and evaluation system in place in your office/department for climate changerelated activities?
  - Yes 0
  - No
  - Not sure 0
- 5.4. Do you know whether your department/office has a capacity development program/plan in place for staff and key personnel on climate change-related activities?
  - o Yes

NoNot sure

#### SECTION 6. Urban Planning, land use and natural assets management

<u>Criterion 6:</u> In your opinion, does your institution have the capacity to actively engaged in urban planning/development activities, integrating environmental and social issues?

- Not at all
  Partially
  To a large extent/completely
- 6.1. Do you have experience working in urban development?
  - None0-1 year1-5 years5-10 years or more
- 6.2. Do you have experience working in urban planning or spatial planning?
  - None
     0-1 year
     1-5 years
     5-10 years or more
- 6.3. Do you have knowledge/information about urbanization trends in your country?
  - YesNo
- 6.4. Do you think spatial planning and climate change are related?
  - Yes
    If yes, please elaborate :
    No
    If no, please elaborate :
- 6.5. In your view, do you think encouraging multi-sectoral approaches at the local level is relevant to improve sustainable development and adapt to climate change?
  - Yes
     If yes, please elaborate: (e.g., improving coordination, better responding to local needs)
     No
     If not, please elaborate:
- 6.6. In your opinion, is solid waste disposal an issue in your province/district/city?
  - Yes
    If yes, please elaborate :
    No
    If no, please elaborate :
- 6.7. If related to your institution mandate, does your institution have the capacity to improve solid waste management?
  - Yes

     If yes, please elaborate :

     No
     If no, please elaborate :
- 6.8. Have you ever witnessed household-level adaptation measures in your district/city? (e.g., keeping drainage lies on private property open, using plants to stabilise riverbanks, building houses or villages using climate resilient technics, ect.)
  - Yes
    If yes, please elaborate:
    No

6.9. Have you ever been engaged in activities focusing on land-use?  • Yes  • If yes, please elaborate:
<ul> <li>6.10. In your view, are wetlands and urban streams valuable for the sustainable development of human settlements? <ul> <li>Yes</li> <li>If yes, please elaborate: (e.g., reducing flood risks, providing clean water, creating recreational opportunities,)</li> <li>No</li> <li>If not, please elaborate:</li> </ul> </li> </ul>
6.11. In your opinion, is there a need to further protect natural streams and rivers in your province/district/city?  • Yes  • If yes, please elaborate:  • No  • If no, please elaborate:
6.12. Do you have knowledge/information about waterway buffer zones regulations?  o Yes o No
SECTION 7. Training and evaluation methods
7.1. Do you feel confident in asking questions or sharing your opinion?  o Yes o No o Not sure
7.2. Which training method is the most effective for you?  • Multiple choices: theoretical training, focus group discussions, practical training in small groups, online training, physical training, other: please elaborate).
7.3. Do you think presenting case studies may help you to better learn?
7.4. In order to evaluate the impact of training, which method will be the most appropriate for you?  **Multiple Choices:*

### **SECTION 8. Additional comments or suggestions**

Only a final evaluation of all modules

o Short surveys at the end of each training module

o Mid-term and final evaluation

Other: please elaborat

- 8.1. Do you have any recommendations for planning/organising/implementing capacity building activities?
  - Short answer

#### **ANNEX 3. Data collected**

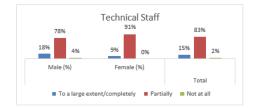
#### **Section 1: Climate Change awareness and planning**

#### Criterion 1: In your view, is your institution aware of the current and expected impacts of climate change-induced floods on cities?

	Takal	Decision-maker				T-4-1
	Total	Male	Female	Male (%)	Female (%)	Total
To a large extent/completely	7	5	2	23%	25%	23%
Partially	22	17	5	77%	63%	73%
Not at all	1	0	1	0%	13%	3%
Total	30	22	8	100%	100%	100%

Total	Technical Staff					
lotal	Male	Female	Male (%)	Female (%)		
12	9	3	18%	9%		
68	38	30	78%	91%		
2	2	0	4%	0%		
82	49	33	100%	100%		



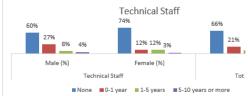


#### 1.1. Do you have experience working in climate change?

	Total		Decisio	n-maker		Total
	TOTAL	Male	Female	Male (%)	Female (%)	TOLAT
None	18	10	8	43%	100%	58%
0-1 year	3	3	0	13%	0%	10%
1-5 years	3	3	0	13%	0%	10%
5-10 years or more	7	7	0	30%	0%	23%
Total	31	23	8	100%	100%	100%

Total	Technic	al Staff	Technical Staff		
TOLAI	Male	Female	Male (%)	Female (%)	
54	29	25	60%	74%	
17	13	4	27%	12%	
8	4	4	8%	12%	
3	2	1	4%	3%	
02	40	24	100%	1009/	

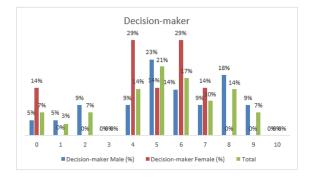


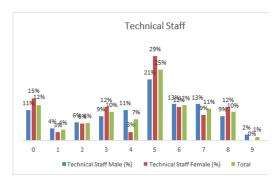


#### 1.2. Can you rate your awareness on climate change?

	T-4-1		Decision-maker				
	Total	Male	Female	Male (%)	Female (%)	Total	
0	2	1	1	5%	14%	7%	
1	1	1	0	5%	0%	3%	
2	2	2	0	9%	0%	7%	
3	0	0	0	0%	0%	0%	
4	4	2	2	9%	29%	14%	
5	6	5	1	23%	14%	21%	
6	5	3	2	14%	29%	17%	
7	3	2	1	9%	14%	10%	
8	4	4	0	18%	0%	14%	
9	2	2	0	9%	0%	7%	
10	0	0	0	0%	0%	0%	
Total	29	22	7	100%	1	100%	

T-4-1	Technic	al Staff	Technic	al Staff
Total	Male	Female	Male (%)	Female (%)
10	5	5	11%	15%
3	2	1	4%	3%
5	3	2	6%	6%
8	4	4	9%	12%
6	5	1	11%	3%
20	10	10	21%	29%
10	6	4	13%	12%
9	6	3	13%	9%
8	4	4	9%	12%
1	1	0	2%	0%
1	1	0	2%	0%
81	47	34	100%	100%

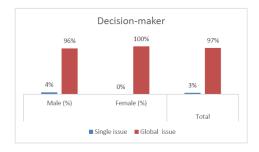


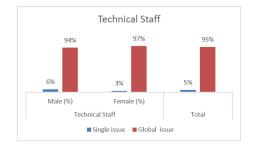


#### 1.3. Do you see climate change as a stand-alone issue (only at the local level/only affecting one sector) or as a global issue encompassing all scales (local, nation

	Total		Decision	n-maker		Total
	Total	Male	Female	Male (%)	Female (%)	TOTAL
Single issue	1	1	0	4%	0%	3%
Global issue	30	22	8	96%	100%	97%
Total	31	23	8	100%	100%	100%

Total	Technic	al Staff	Technical Staff		
TOTAL	Male	Female	Male (%)	Female (%)	
4	3	1	6%	3%	
78	45	33	94%	97%	
82	48	34	100%	100%	



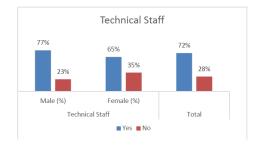


#### 1.6. Do you know if climate change is likely to affect your city/town?

	Total	Decision-maker				Total
	Total	Male	Female	Male (%)	Female (%)	TOtal
Yes	26	19	7	83%	88%	84%
No	5	4	1	17%	13%	16%
Total	31	23	8	100%	100%	100%

Total	Technic	al Staff	Technical Staff		
Total	Male	Female	Male (%)	Female (%)	
59	37	22	77%	65%	
23	11	12	23%	35%	
82	48	34	100%	100%	

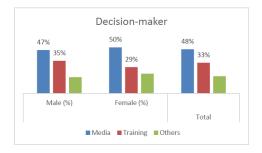


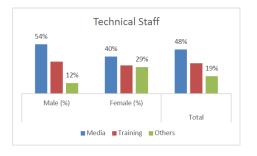


#### 1.7. How did you learn about these climate change impacts? (training, media, word of mouth) [Choose more than one, if relevant]

	Total		Decision-maker			
	Total	Male	Female	Male (%)	Female (%)	Total
Media	23	16	7	47%	50%	48%
Training	16	12	4	35%	29%	33%
Others	9	6	3	18%	21%	19%
Total	48	34	14	100%	100%	100%

Total	Technical Staff						
Total	Male	Female	Male (%)	Female (%)			
58	37	21	54%	40%			
40	24	16	35%	31%			
23	8	15	12%	29%			
121	69	52	100%	100%			

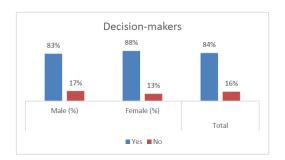


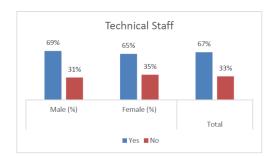


#### 1.8. Are you familiar with the concept of vulnerability?

	Total	Decision-maker				Total
	Total	Male	Female	Male (%)	Female (%)	TOTAL
Yes	26	19	7	83%	88%	84%
No	5	4	1	17%	13%	16%
Total	31	23	8	100%	100%	100%

Total	Technical Staff							
TOTAL	Male	Female	Male (%)	Female (%)				
55	33	22	69%	65%				
27	15	12	31%	35%				
82	48	34	100%	100%				

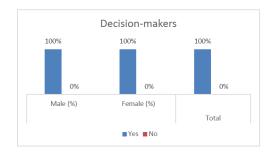


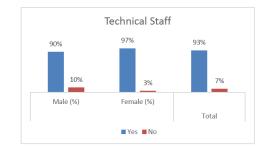


#### 1.9. Are you familiar with the concept of exposure?

	Total	Total Decision-maker				Total
	Total	Male	Female	Male (%)	Female (%)	Total
Yes	31	23	8	100%	100%	100%
No	0	0	0	0%	0%	0%
Total	31	23	8	100%	100%	100%

		Technical Staff							
Total	Male	Female		Female (%)					
	iviale	remaie	` '	` '					
76	43	33	90%	97%					
6	5	1	10%	3%					
82	48	34	100%	100%					





#### 1.10. Are you familiar with the concept of sensitivity?

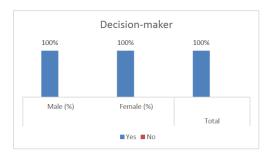
		Total		Decision	n-maker		Total
		TOtal	Male	Female	Male (%)	Female (%)	TOtal
-	Yes	25	19	6	86%	75%	83%
	No	5	3	2	14%	25%	17%

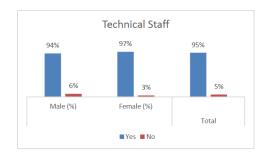
Total		Technical Staff						
Total	Male	Female	Male (%)	Female (%)				
60	40	20	83%	59%				
22	8	14	17%	41%				

#### 1.11. Are you familiar with the concept of hazards?

	Total	Decision-maker				Total
	Total	Male	Female	Male (%)	Female (%)	TOLAI
Yes	31	23	8	100%	100%	100%
No	0	0	0	0%	0%	0%
Total	31	23	8	100%	100%	100%

Total		Technic	Technical Staff			
TOTAL	Male	Female	Male (%)	Female (%)		
78	45	33	94%	97%		
4	3	1	6%	3%		
82	48	34	100%	100%		

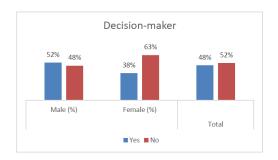


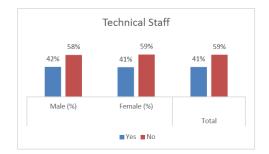


#### 1.12. Have you heard of the Intergovernmental Panel on Climate Change (IPCC)?

	Total	Decision-maker				Total
	Total	Male	Female	Male (%)	Female (%)	TOtal
Yes	15	12	3	52%	38%	48%
No	16	11	5	48%	63%	52%
Total	31	23	8	100%	100%	100%

	Total	Technical Staff						
		Male	Female	Male (%)	Female (%)			
	34	20	14	42%	41%			
	48	28	20	58%	59%			
	82	48	34	100%	100%			

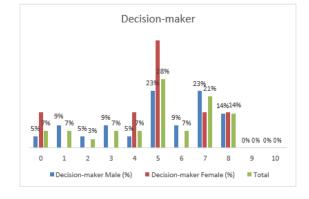


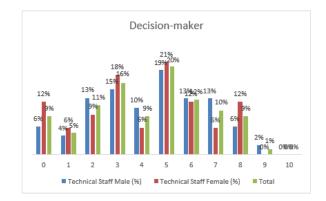


#### 1.13. Can you rate your awareness on climate policies in Lao PDR at the national and sub-national level?

	Total	Male	Female	Male (%)	Female (%)	Total
0	2	1	1	5%	14%	7%
1	2	2	0	9%	0%	7%
2	1	1	0	5%	0%	3%
3	2	2	0	9%	0%	7%
4	2	1	1	5%	14%	7%
5	8	5	3	23%	43%	28%
6	2	2	0	9%	0%	7%
7	6	5	1	23%	14%	21%
8	4	3	1	14%	14%	14%
9	0	0	0	0%	0%	0%
10	0	0	0	0%	0%	0%
Total	29	22	7	100%	1	100%

Tatal	Technic	al Staff	Technical Staff		
Total	Male	Female	Male (%)	Female (%)	
7	3	4	6%	12%	
4	2	2	4%	6%	
9	6	3	13%	9%	
13	7	6	15%	18%	
7	5	2	10%	6%	
16	9	7	19%	21%	
10	6	4	13%	12%	
8	6	2	13%	6%	
7	3	4	6%	12%	
1	1	0	2%	0%	
0	0	0	0%	0%	
82	48	34	100%	100%	

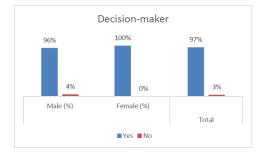


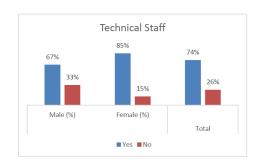


#### ${\bf 1.14.}\ {\bf Do}\ {\bf you}\ {\bf feel}\ {\bf the}\ {\bf need}\ {\bf to}\ {\bf further}\ {\bf improve}\ {\bf your}\ {\bf knowledge}\ {\bf on}\ {\bf climate}\ {\bf change?}$

	Total	Decision-maker				Total
	Total	Male	Female	Male (%)	Female (%)	TOTAL
Yes	30	22	8	96%	100%	97%
No	1	1	0	4%	0%	3%
Total	31	23	8	100%	100%	100%

I	Total	Technical Staff						
ı	TOTAL	Male	Female	Male (%)	Female (%)			
I	61	32	29	67%	85%			
I	21	16	5	33%	15%			
ı	82	48	34	100%	100%			





#### Section 2: Ecosystem-based Adaptation (EbA) solutions and Flood Management

Criterion 2: in your opinion, does your institution have the capacity to design, plan for and implement integrated flood management and urban [356,approaches at city, provincial, and national levels, including coordination among institutions

[	Total	Decision-maker				Total
	Total	Male	Female	Male (%)	Female (%)	1-ortal
To a large extent/completely	6	5	1	23%	13%	20%
Partially	22	16	6	73%	75%	73%
Not at all	2	1	1	5%	13%	7%
Total	30	22	8	100%	100%	100%

Total		T-resi			
Total	Male	Female	Male (%)	Female (%)	Total
15	9	6	20%	18%	19%
54	33	21	72%	64%	68%
10	4	6	9%	18%	13%
79	46	33	100%	100%	100%



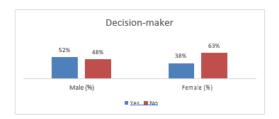


2.1. Did you attend trainings on Ecosystem-based Adaptation solutions through the ongoing project "Building climate resilience of urban systems through Ecosystem-based Adaptation in the Asia-Pacific region"

<u>Yes</u> No Total

Total		Total			
lotal	Male	Female	Male (%)	Female (%)	Iotal
15	12	3	52%	38%	48%
16	11	5	48%	63%	52%
31	23	8	100%	100%	100%

Total	Technical Staff		Technica	Total	
lotal	Male	Female	Male (%)	Female (%)	lotal
23	17	6	36%	18%	29%
57	30	27	64%	82%	71%
80	47	33	100%	100%	100%



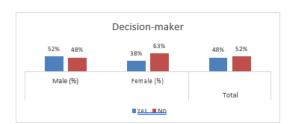


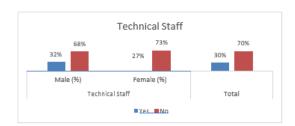
#### 2.2. Are you familiar the concept Ecosystem-based Adaptation concept?

<u>Yes</u> No Total

Total		Total			
Iotal	Male	Female	Male (%)	Female (%)	IOTAI
15	12	3	52%	38%	48%
16	11	5	48%	63%	52%
31	23	8	100%	100%	100%

Total	Technical Staff		Technica	Total	
lotai	Male	Female	Male (%)	Female (%)	lotal
24	15	9	32%	27%	30%
56	32	24	68%	73%	70%
80	47	33	100%	100%	1



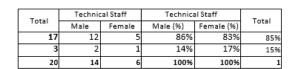


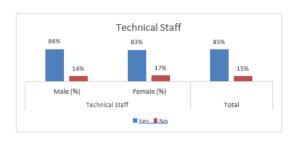
#### 2.3. Do you think nature-based solutions are relevant for the Lao context?

<u>Yes</u> No Total

		Decisio	Decision-maker					
Total	Male	Female	Male (%)	Female (%)	Total			
12	10	2	91%	67%	86%			
2	1	1	9%	33%	14%			
14	11	3	100%	100%	100%			



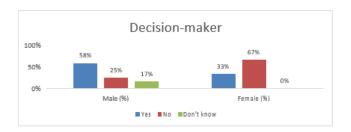


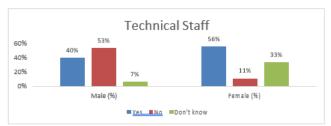


#### 2.4. Nature-based solutions are often considered as offering diverse co-benefits, can you cite 2 co-benefits these initiatives can bring to cities or human settlements?

			Decision-maker				
	Total	Total Male Female Male (			Female (%)	Total	
Yes	8	7	1	58%	33%	53%	
No	5	3	2	25%	67%	33%	
Don't know	2	2	0	17%	0%	13%	
Total	15	12	3	100%	100%	100%	

Total		Total					
lotai	Male	Male Female Male (%) Female (%)					
11	6	5	40%	56%	46%		
9	8	1	53%	11%	38%		
4	1	3	7%	33%	17%		
24	15	9	100%	100%	100%		

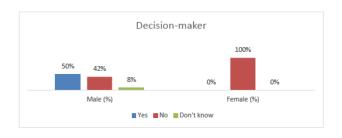


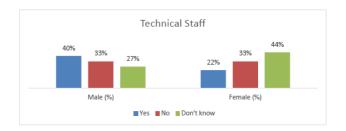


#### 2.5. Do you think nature-based solutions can improve flood management in your city/town?

	Total		Decision-maker				
	TOTAL	Male	Female	Male (%)	Female (%)	Total	
Yes	6	6	0	50%	0%	40%	
No	8	5	3	42%	100%	53%	
Don't know	1	1	0	8%	0%	7%	
Total	15	12	3	100%	100%	100%	

Total	Technical Staff						
Total	Male	Total					
8	6	2	40%	22%	33%		
8	5	3	33%	33%	33%		
8	4	4	27%	44%	33%		
24	15	9	100%	100%	100%		

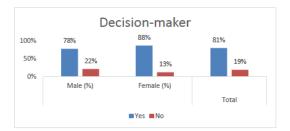


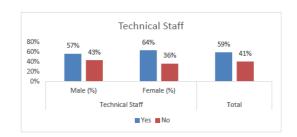


#### 2.6. Do you feel the need to further improve your knowledge on Ecosystem-based solutions for urban development and disaster risks reduction?

	Total		Decision-maker			
	Total	Male	Female	Male (%)	Female (%)	Total
Yes	25	18	7	78%	88%	81%
No	6	5	1	22%	13%	19%
Total	31	23	8	100%	100%	100%

Total	Technic	cal Staff	Technic	Total	
Male Female		Male (%)	Female (%)	TOTAL	
47	26	21	57%	64%	59%
32	20	12	43%	36%	41%
79	46	33	100%	100%	1

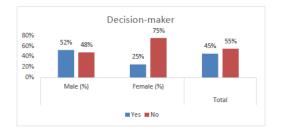


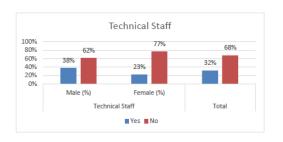


#### 2.7. Do you have any experience in Disaster Risk Reduction?

		Decision-maker				
	Total	Male	Female	Male (%)	Female (%)	Total
Yes	14	12	2	52%	25%	45%
No	17	11	6	48%	75%	55%
Total	31	23	8	100%	100%	100%

Total	Technical Staff		Technic	Total	
Male Fe		Female	Male (%)	Female (%)	TOTAL
25	18	7	38%	23%	32%
53	29	24	62%	77%	68%
78	47	31	100%	100%	1

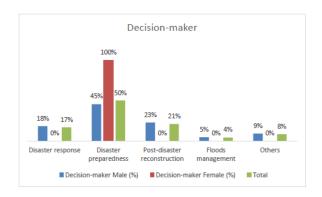


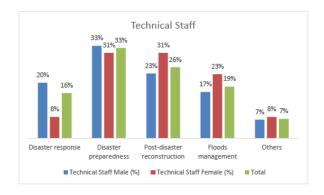


#### 2.7.a In which area?

	Total			Total		
	Total	Male	Female	Male (%)	Female (%)	lotal
Disaster response	4	4	0	18%	0%	17%
Disaster preparedness	12	10	2	45%	100%	50%
Post-disaster reconstruction	5	5	0	23%	0%	21%
Floods management	1	1	0	5%	0%	4%
Others	2	2	0	9%	0%	8%
Total	24	22	2	100%	100%	100%

Total		nical Staff		Total	
Total	Male	Female	Male (%)	Female (%)	Total
7	6	1	20%	8%	16%
14	10	4	33%	31%	33%
11	7	4	23%	31%	26%
8	5	3	17%	23%	19%
3	2	1	7%	8%	7%
43	30	13	100%	100%	100%

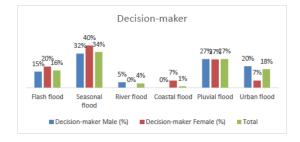


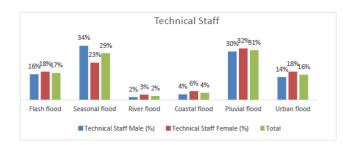


#### 2.8. In your opinion, which type of floods occurs in Lao PDR?

	Total	Decision-maker				Total
	Total	Male	Female	Male (%)	Female (%)	IOCAL
Flash flood	12	9	3	15%	20%	16%
Seasonal flood	25	19	6	32%	40%	34%
River flood	3	3	0	5%	0%	4%
Coastal flood	1	0	1	0%	7%	1%
Pluvial flood	20	16	4	27%	27%	27%
Urban flood	13	12	1	20%	7%	18%
Total	74	59	15	100%	100%	100%

Total		Technical Staff						
TOTAL	Male	Female	Male (%)	Female (%)	Total			
34	18	16	16%	18%	17%			
59	38	21	34%	23%	29%			
5	2	3	2%	3%	2%			
9	4	5	4%	6%	4%			
63	34	29	30%	32%	31%			
32	16	16	14%	18%	16%			
202	112	90	100%	100%	100%			

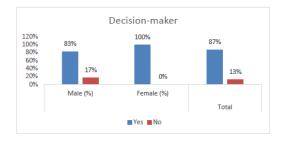


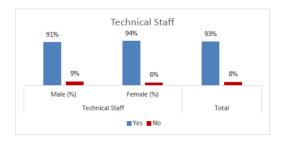


#### $2.9 \ In \ you \ view, do \ you \ think \ floods \ induced \ by \ climate \ change \ are \ likely \ to \ affect \ your \ city/town?$

	Total	Total Decision-maker				Total	
	Total	Male	Female	Male (%)	Female (%)	Total	
Yes	27	19	8	83%	100%	87%	
No	4	4	0	17%	0%	13%	
Total	31	23	8	100%	100%	100%	

Total	Technic	al Staff	Technical Staff		Total
Total	Male	Female	Male (%)	Female (%)	TOTAL
74	43	31	91%	94%	93%
6	4	2	9%	6%	8%
80	47	33	100%	100%	100%

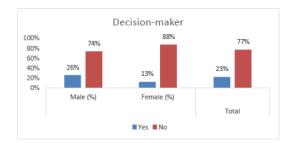


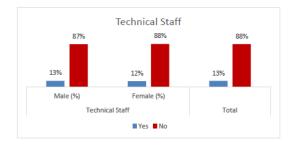


#### 2.10. Have you ever been engaged in risks and vulnerability assessments activities?

	Total	Decision-maker				Total
	Total	Male	Female	Male (%)	Female (%)	TOTAL
Yes	7	6	1	26%	13%	23%
No	24	17	7	74%	88%	77%
Total	31	23	8	100%	100%	100%

Total	Technic	cal Staff	Technic	Total	
Total	Male	Female	Male (%)	Female (%)	Total
10	6	4	13%	12%	13%
70	41	29	87%	88%	88%
80	47	33	100%	100%	100%



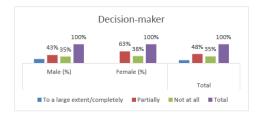


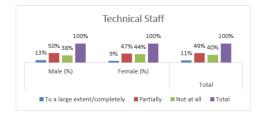
#### Section 3. Access to EbA Manuals and ICFMS

#### Criterion 3: In your view, does your institution have access to the city-level urban EbA manuals within the integrated climate resilient flood management strategies (ICFMS) and to national urban EbA guidelines?

	Total	Decision-maker				Total
	Total	Male	Female	Male (%)	Female (%)	Total
To a large extent/completely	5	5	0	22%	0%	16%
Partially	15	10	5	43%	63%	48%
Not at all	11	8	3	35%	38%	35%
Total	31	23	8	100%	100%	100%

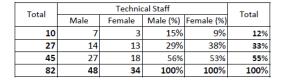
Total		Total			
Iotai	Male	Female	Male (%)	Female (%)	Iotai
9	6	3	13%	9%	11%
40	24	16	50%	47%	49%
33	18	15	38%	44%	40%
82	48	34	100%	100%	100%

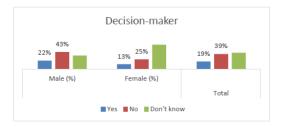


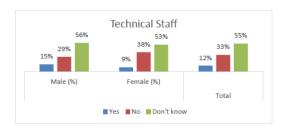


#### 3.1. Do you have access to the city-level urban EbA manuals within the ICFMS and to national urban EbA guidelines?

	Total		Decision-maker			Total
	Total	Male Female Male (%) Female (%)			Total	
Yes	6	5	1	22%	13%	19%
No	12	10	2	43%	25%	39%
Don't know	13	8	5	35%	63%	42%
	31	23	23 8 100% 100%			100%





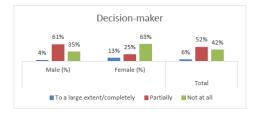


#### **Section 4. Planning and Financing capacity**

Criterion 4: In your view, does your institution have the capacity to access funding for integrated flood management and urban EbA interventions? (Awareness of funding sources, technical capacity to develop EbA)

	Total	Decision-maker				Total
	Total	Male	Female	Male (%)	Female (%)	Total
To a large extent/completely	2	1	1	4%	13%	6%
Partially	16	14	2	61%	25%	52%
Not at all	13	8	5	35%	63%	42%
Total	31	1 23 8 100% 100%			100%	

Total		Technical Staff					
Total	Male	Female	Male (%)	Female (%)	Total		
3	2	1	4%	3%	4%		
43	24	19	50%	56%	52%		
36	22	14	46%	41%	44%		
82	48	34	100%	100%	100%		





#### 4.1. Does your department have a role/mandate related to climate change planning?

Yes No **Total** 

ſ						
	Total	Total Decision-maker  Male Female Male (%) Female (%)				Total
ļ		iviale	remale	iviale (%)	remaie (%)	
	17	13	4	57%	50%	55%
	14	10	4	43%	50%	45%
	31	23	8	100%	100%	100%

Total	Technic	cal Staff	Technic	cal Staff	Total
TOTAL	Male	Female	Male (%)	Female (%)	TOTAL
38	21	17	45%	50%	47%
43	26	17	55%	50%	53%
81	47	34	100%	100%	100%





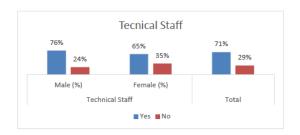
#### 4.2. Are you familiar with your department/office approved programs, projects and activities on climate change adaptation and/or mitigation?

Yes No

Total		Total			
Total	Male	Female	Male (%)	Female (%)	TOTAL
13	9	4	69%	100%	76%
4	4	0	31%	0%	24%
17	13	4	100%	100%	100%

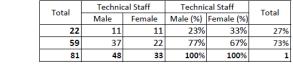
Total	Technical Staff		Technical Staff		Total	
TOTAL	Male	Female	Male (%)	Female (%)	TOtal	
27	16	11	76%	65%	71%	
11	5	6	24%	35%	29%	
38	21	17	100%	100%	100%	

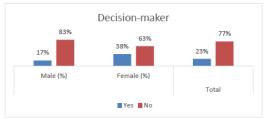


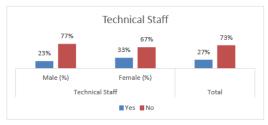


#### 4.3. Does your department/office allocate specific funds for climate change-related activities?

Total		Decision	n-maker		Takal
Total	Male	Female	Male (%)	Female (%)	Total
7	4	3	17%	38%	23%
24	19	5	83%	63%	77%
31	23	8	100%	100%	100%







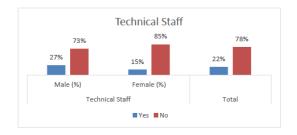
#### 4.4. Does your department/office have any training/capacity building program on climate change adaptation and/or mitigation?

Yes No Total

	Total		Decisio	n-maker		Total
	TOTAL	Male	Female	Male (%)	Female (%)	TOTAL
ſ	5	3	2	13%	25%	16%
	26	20	6	87%	75%	84%
ſ	31	23	8	100%	100%	100%

Total	Technic	cal Staff	Technic	cal Staff	Total
TOTAL	Male	Female	Male (%)	Female (%)	TOTAL
18	13	5	27%	15%	22%
63	35	28	73%	85%	78%
81	48	33	100%	100%	1

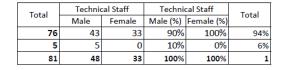


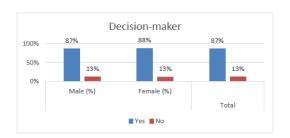


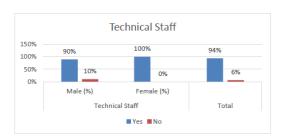
#### 4.6. In your opinion, does your department/office needs to improve capability of climate change-related activities?

Yes No Total

Total		Decisio	n-maker		Total
TOTAL	Male	Female	Male (%)	Female (%)	Total
27	20	7	87%	88%	87%
4	3	1	13%	13%	13%
31	23	8	100%	100%	100%

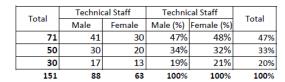


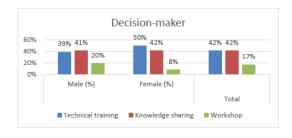


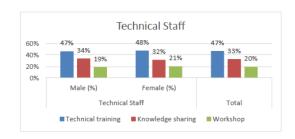


#### 4.7. In your opinion, what actions are most needed to improve capability of climate change-related activities your department/office?

	Total	Decision-maker				Total
	Total	Male	Female	Male (%)	Female (%)	TOTAL
Technical training	22	16	6	39%	50%	42%
Knowledge sharing	22	17	5	41%	42%	42%
Workshop	9	8	1	20%	8%	17%
Total	53	41	12	100%	100%	100%



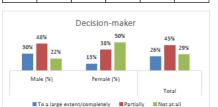




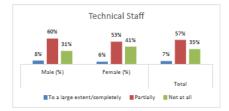
#### **Section 5. Monitoring and evaluation systems**

Criterion 5: In your opinion, is there evidence of adequate institutional capacities for the continuous monitoring and reviewing of integrated climate resilient flood management strategies (ICFMS) and learning from urban EbA interventions

	Total	Decision-maker				Total
	TOTAL	Male	Female	Male (%)	Female (%)	TOTAL
To a large extent/completely	8	7	1	30%	13%	26%
Partially	14	11	3	48%	38%	45%
Not at all	9	5	4	22%	50%	29%
Total	31	23	8	100%	100%	100%



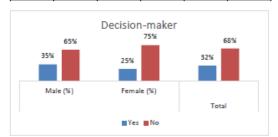
Total		Technical Staff					
TOTAL	Male	Female	Male (%)	Female (%)	Total		
6	4	2	8%	6%	7%		
47	29	18	60%	53%	57%		
29	15	14	31%	41%	35%		
82	48	34	100%	100%	100%		



#### 5.1. Are you familiar with the integrated climate resilient flood management strategies (ICFMS)?

Yes No Total

Total		Total			
IOtal	Male	Female	Male (%)	Female (%)	TOTAL
10	8	2	35%	25%	32%
21	15	6	65%	75%	68%
31	23	8	100%	100%	100%

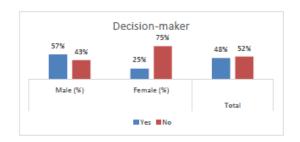


	Total	Technic	cal Staff	Technical Staff		Total
l	Total	Male	Female	Male (%)	Female (%)	IOTAI
	23	17	6	35%	18%	28%
	59	31	28	65%	82%	72%
	82	48	3/1	100%	100%	100%

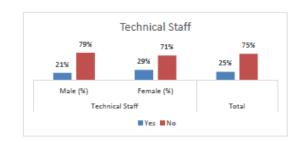


#### 5.2. Have you already been engaged in flood management activities/projects/initiatives?

Total		Decision	n-maker		Total
Total	Male	Female	Male (%)	Female (%)	
15	13	2	57%	25%	48%
16	10	6	43%	75%	52%
31	23	8	100%	100%	100%



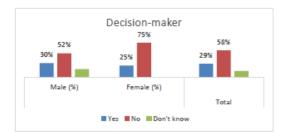
ſ	Total	Technic	cal Staff	Technic	cal Staff	Total
L	TOTAL	Male	Female	Male (%)	Female (%)	Total 25%
ſ	20	10	10	21%	29%	25%
	61	37	24	79%	71%	75%
Γ	81	47	34	100%	100%	100%

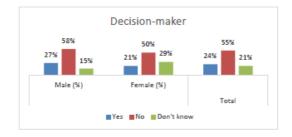


#### 5.3. Is there a monitoring and evaluation system in place in your office/department for climate change-related activities?

	Total		Decision-maker			
	IOtal	Male	Female	Male (%)	Female (%)	Total
Yes	9	7	2	30%	25%	29%
No	18	12	6	52%	75%	58%
Don't know	4	4	0	17%	0%	13%
Total	31	23	8	100%	100%	100%

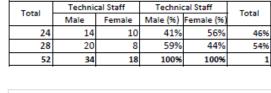
Total		Technical Staff					
TOTAL	Male	Female	Male (%)	Female (%)	Total		
20	13	7	27%	21%	24%		
45	28	17	58%	50%	55%		
17	7	10	15%	29%	21%		
82	48	34	100%	100%	100%		

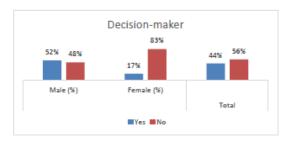


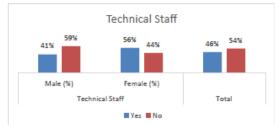


#### 5.4. Do you know whether your department/office has a capacity development program/plan in place for staff and key personnel on climate change-related activities?

Total		Decisio	Total		
TOTAL	Male	Female	Male (%)	Female (%)	TOTAL
12	11	1	52%	17%	44%
15	10	5	48%	83%	56%
27	21	6	100%	100%	100%







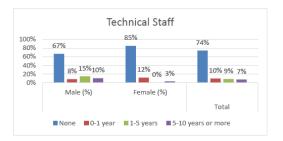
#### Section 6. Urban Planning, land use and natural assets management

#### 6.1. Do you have experience working in urban development?

	Total	Decision-maker				Total
	Total	Male	Female	Male (%)	Female (%)	Total
None	19	13	6	57%	75%	61%
0-1 year	3	2	1	9%	13%	10%
1-5 years	4	4	0	17%	0%	13%
5-10 years or more	5	4	1	17%	13%	16%
Total	31	23	8	100%	100%	100%

Total		Technical Staff					
Total	Male	Female	Male (%)	Female (%)	Total		
61	32	29	67%	85%	74%		
8	4	4	8%	12%	10%		
7	7	0	15%	0%	9%		
6	5	1	10%	3%	7%		
82	48	34	100%	100%	100%		



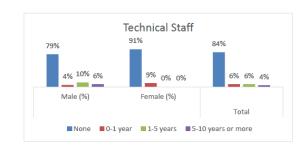


#### 6.2. Do you have experience working in urban planning or spatial planning?

	Total	Decision-maker				Total
	Total	Male	Female	Male (%)	Female (%)	TOtal
None	20	13	7	57%	88%	65%
0-1 year	1	1	0	4%	0%	3%
1-5 years	8	8	0	35%	0%	26%
5-10 years or more	2	1	1	4%	13%	6%
Total	31	23	8	100%	100%	100%

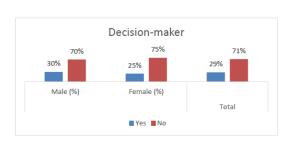
Total		Technical Staff					
TOTAL	Male	Female	Male (%)	Female (%)	Total		
69	38	31	79%	91%	84%		
5	2	3	4%	9%	6%		
5	5	0	10%	0%	6%		
3	3	0	6%	0%	4%		
82	48	34	100%	100%	100%		

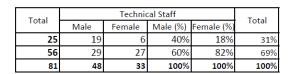


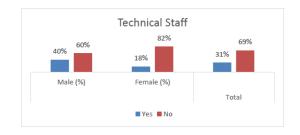


#### 6.3. Do you have knowledge/information about urbanization trends in your country?

I	Total	Decision-maker				
ı	Total	Male	Female	Male (%)	Female (%)	Total
I	9	7	2	30%	25%	29%
I	22	16	6	70%	75%	71%
ſ	31	23	8	100%	100%	100%







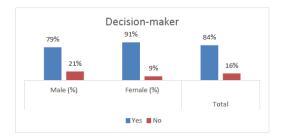
#### 6.4. Do you think spatial planning and climate change are related?

Yes No **Total** 

Total		Total			
Total	Male	Female	Male (%)	Female (%)	Total
28	20	8	87%	100%	90%
3	3	0	13%	0%	10%
31	23	8	100%	100%	100%

Total	Technical Staff				
Total	Male	Female	Male (%)	Female (%)	Total
68	38	30	79%	91%	84%
13	10	3	21%	9%	16%
81	48	33	100%	100%	100%



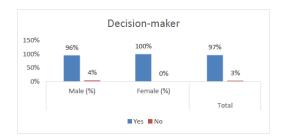


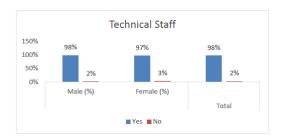
#### 6.5. In your view, do you think encouraging multi-sectoral approaches at the local level is relevant to improve sustainable development and adapt to climate change?

Yes No **Total** 

Total	Decision-maker				Total
TOtal	Male	Female	Male (%)	Female (%)	Total
30	22	8	96%	100%	97%
1	1	0	4%	0%	3%
31	23	8	100%	100%	100%

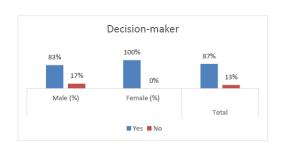
Total	Technical Staff				Total
TOtal	Male	Female	Male (%)	Female (%)	Total
79	47	32	98%	97%	98%
2	1	1	2%	3%	2%
81	48	33	100%	100%	100%

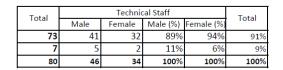


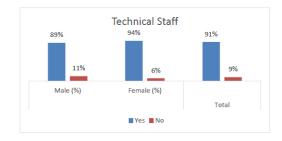


#### 6.6. In your opinion, is solid waste disposal an issue in your province/district/city?

Total		Decision-maker					
Total	Male	Female	Male (%)	Female (%)	Total		
27	19	8	83%	100%	87%		
4	4	0	17%	0%	13%		
31	23	8	100%	100%	100%		





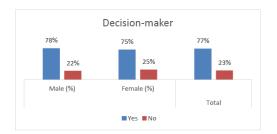


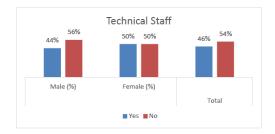
#### 6.7. If related to your institution mandate, does your institution have the capacity to improve solid waste management?

Yes No Total

Total		Total			
Total	Male	Female	Male (%)	Female (%)	Total
24	18	6	78%	75%	77%
7	5	2	22%	25%	23%
31	23	8	100%	100%	100%

Total	Technical Staff						
TOTAL	Male	Male Female Male (%) Female (%)					
38	21	17	44%	50%	46%		
44	27	17	56%	50%	54%		
82	48						



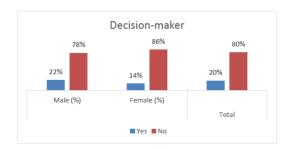


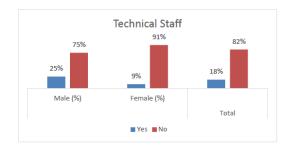
#### 6.9. Have you ever been engaged in activities focusing on land-use?

Yes No Total

Total		Decision-maker					
TOTAL	Male	Female	Male (%)	Female (%)	Total		
6	5	1	22%	14%	20%		
24	18	6	78%	86%	80%		
30	23	7	100%	100%	100%		

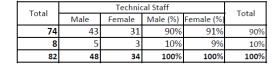
Total		Technic	Technical Staff					
TOTAL	Male	Female	Male (%)	Female (%)	Total			
15	12	3	25%	9%	18%			
67	36	31	75%	91%	82%			
82	48	34	100%	100%	100%			

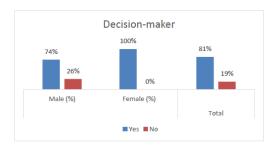


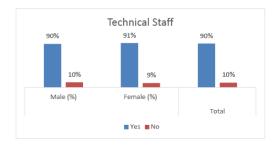


#### 6.10. In your view, are wetlands and urban streams valuable for the sustainable development of human settlements?

Total		Total			
Total	Male	Female	Male (%)	Female (%)	TOTAL
25	17	8	74%	100%	81%
6	6	0	26%	0%	19%
31	23	8	100%	100%	100%





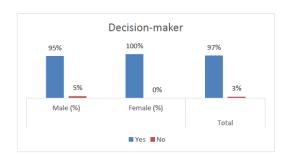


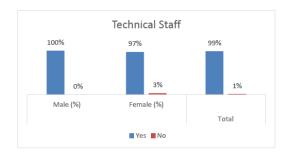
#### 6.11. In your opinion, is there a need to further protect natural streams and rivers in your province/district/city?

Yes No **Total** 

Total	Total Decision-maker						
Total	Male Female Male (%) Female (%)						
29	21	8	95%	100%	97%		
1	1	0	5%	0%	3%		
30	22	22 8 100% 100%					

Total		Technical Staff					
Total	Male	Female	Male (%)	Female (%)	Total		
81	48	33	100%	97%	99%		
1	0	1	0%	3%	1%		
82	48	34	100%	100%	100%		

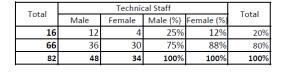


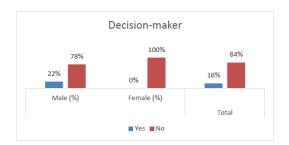


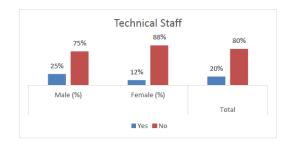
#### 6.12. Do you have knowledge/information about waterway buffer zones regulations?

Yes No **Total** 

Total		Total			
TOTAL	Male	Female	Male (%)	Female (%)	TOTAL
5	5	0	22%	0%	16%
26	18	8	78%	100%	84%
31	23	8	100%	100%	100%



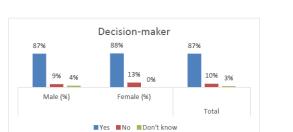


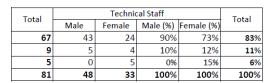


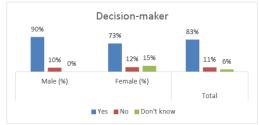
#### Section 7. Training Delivery and evaluation method

#### 7.1. Do you feel confident in asking questions or sharing your opinion?

	Total		Total			
	Total	Male	Female	Male (%)	Female (%)	TOTAL
Yes	27	20	7	87%	88%	87%
No	3	2	1	9%	13%	10%
Don't know	1	1	0	4%	0%	3%
Total	31	23	8	100%	100%	100%



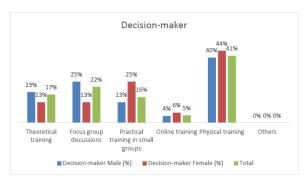


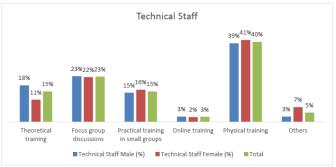


#### 7.2. Which training method is the most effective for you?

	Total	Total Decision-maker				Total
	Total	Male	Female	Male (%)	Female (%)	TOTAL
Theoretical training	11	9	2	19%	13%	17%
Focus group discussions	14	12	2	25%	13%	22%
Practical training in small groups	10	6	4	13%	25%	16%
Online training	3	2	1	4%	6%	5%
Physical training	26	19	7	40%	44%	41%
Others	0	0	0	0%	0%	0%
Total	64	48	16	100%	100%	100%

Total		Total			
TOTAL	Male	Female	Male (%)	Female (%)	TOTAL
29	20	9	18%	11%	15%
43	25	18	23%	22%	23%
29	16	13	15%	16%	15%
5	3	2	3%	2%	3%
76	43	33	39%	41%	40%
9	3	6	3%	7%	5%
191	110	81	100%	100%	100%

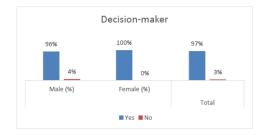


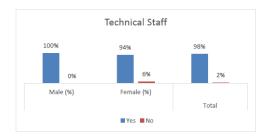


#### 7.3. Do you think presenting case studies may help you to better learn?

	Total	Decision-maker				Total
	Total	Male	Female	Male (%)	Female (%)	Total
Yes	30	22	8	96%	100%	97%
No	1	1	0	4%	0%	3%
Total	31	23	8	100%	100%	100%

	Total		Total			
	TOTAL	Male	Female	Male (%)	Female (%)	Total
	79	47	32	100%	94%	98%
	2	0	2	0%	6%	2%
	81	47	34	100%	100%	100%





#### 7.4. In order to evaluate the impact of training, which method will be the most appropriate for you?

	Total	Decision-maker				Total	
	TOTAL	Male	Female	Male (%)	Female (%)	TOTAL	
Mid_term_final	20	15	5	52%	56%	53%	
Short_survey	13	11	2	38%	22%	34%	
Final	5	3	2	10%	22%	13%	
Others	0	0	0	0%	0%	0%	
Total	38	29	9	100%	100%	100%	

